

Australian Government

Australian Centre for International Agricultural Research



Characterisation of the tuna purse seine fishery in Papua New Guinea

### **ACIAR TECHNICAL REPORTS**

Research that works for developing countries and Australia

7/()

# Characterisation of the tuna purse seine fishery in Papua New Guinea

Simon Nicol, Tim Lawson, Karine Briand, David Kirby, Brett Molony, Don Bromhead, Peter Williams, Emmanuel Schneiter, Ludwig Kumoru and John Hampton



www.aciar.gov.au

2009

The Australian Centre for International Agricultural Research (ACIAR) was established in June 1982 by an Act of the Australian Parliament. Its mandate is to help identify agricultural problems in developing countries and to commission collaborative research between Australian and developing country researchers in fields where Australia has a special research competence.

Where trade names are used this constitutes neither endorsement of nor discrimination against any product by the Centre.

### ACIAR TECHNICAL REPORTS SERIES

This series of publications contains technical information resulting from ACIAR-supported programs, projects and workshops (for which proceedings are not published), reports on Centre-supported fact-finding studies, or reports on other topics resulting from ACIAR activities. Publications in the series are distributed internationally to selected individuals and scientific institutions, and are also available from ACIAR's website at <www.aciar.gov.au>.

© Commonwealth of Australia 2009

This work is copyright. Apart from any use as permitted under the *Copyright Act 1968*, no part may be reproduced by any process without prior written permission from the Commonwealth. Requests and inquiries concerning reproduction and rights should be addressed to the Commonwealth Copyright Administration, Attorney-General's Department, Robert Garran Offices, National Circuit, Barton ACT 2600 or posted at <a href="http://www.ag.gov.au/cca">http://www.ag.gov.au/cca</a>.

Published by the Australian Centre for International Agricultural Research (ACIAR) GPO Box 1571, Canberra ACT 2601, Australia Telephone: 61 2 6217 0500 <aciar@aciar.gov.au>

Nicol S., Lawson T., Briand K., Kirby D., Molony B., Bromhead D., Williams P., Schneiter E., Kumoru L. and Hampton J. 2009. Characterisation of the tuna purse seine fishery in Papua New Guinea. ACIAR Technical Report No. 70, 44 pp.

ISBN 978 1 921531 77 4 (print) ISBN 978 1 921531 78 1 (online)

Technical editing by Mason Edit Design by Clarus Design Pty Ltd Printing by Elect Printing

Cover: Papua New Guinea National Fisheries Authority Observer, Lawrence Pero, undertaking length measurements of species captured during purse seine fishing in the Bismarck Sea, Papua New Guinea. Photo: Peter Sharples, Oceanic Fisheries Programme, Secretariat of the Pacific Community

### Foreword

The tuna fisheries in the western and central Pacific Ocean are important for the Pacific economy and the prosperity of Pacific island countries and territories. The fishery comprises a variety of fishing activities, the most important of which are the industrial-scale purse seine, longline and pole-and-line fisheries. Large catches from the same stocks are also made by numerous small fishing vessels employing a variety of fishing methods in the adjacent waters of the Philippines and Indonesia. The size of the fishery has increased through time and this is clearly evident in Papua New Guinea (PNG), which is an extremely productive tuna fishing area. In PNG catches are now dominated by purse seiners that target skipjack and yellowfin tuna. This technique is strongly dependent on the setting of nets on floating objects, in particular logs, and on drifting and anchored fish aggregation devices. In addition to target species, there is a significant catch of other species taken in these sets. Understanding the extent of this catch is important for managing this expanding fishery and the marine ecosystem upon which it is reliant, and meeting the obligations of international conventions.

The Australian Centre for International Agricultural Research (ACIAR) strongly supports the improvement in knowledge of regional and international fisheries and the adoption of evidence-based decision-making in natural resource management. The analysis reported in this publication focuses on characterising the target and non-target catch of the purse seine fishery in the PNG exclusive economic zone. It is anticipated that the approach adopted in this report will be broadly applicable to other Pacific island countries and territories, and will provide an example for current and future Australian-sponsored work in the region.

Inden base.

Peter Core Chief Executive Officer ACIAR

## Contents

Foreword	3
Acknowledgments	8
Authors	8
Abbreviations	8
Summary	9
Introduction	9
Methods         Classification of set types         Characterisation of target species and the PNG purse seine fishery operations         Non-target species characterisation         Catch composition analysis         Vulnerability posed by fishing mortality on non-target species         Catch and CPUE estimation         Results         Characterisation of PNG purse seine fishery operations and catches of target species         Fleet composition         Fishing effort         Catch of target species         Catch rates of target species         Catch rates of target species         Anchored FAD fishery         Length composition of non-target species associated with the purse seine fishery in PNG         Catch composition analysis         Vulnerability of non-target species to fishing mortality         Catches of non-target species to fishing mortality	10 10 11 11 12 12 13 14 14 14 14 14 14 14 16 19 19 19 19 20 24
Discussion	26
Conclusion	43
References	44
Figures	
<ol> <li>Distribution of skipjack (red), yellowfin (yellow) and bigeye (blue) tuna catch, 2000–07, in the waters of the western and central Pacific Ocean</li> <li>Purse seine catch in the Papua New Guinea exclusive economic zone by set type, 1980–2007</li> <li>Distribution of purse seine catch by associated (red) and unassociated (yellow) sets in the</li> </ol>	10 11
<ul> <li>Papua New Guinea exclusive economic zone, 2000–07</li> <li>4. The number of purse seine nations and vessels by year in the Papua New Guinea exclusive economic zone, 1979–2007</li> </ul>	12 14

5.	Annual numbers of sets by fleet for the purse seine fishery in the Papua New Guinea exclusive economic zone, 1983–2007	15
6.	Annual number of sets from archipelagic waters and the entire Papua New Guinea	
7.	exclusive economic zone (EEZ), 1979–2007 Position of licensed anchored fish aggregation devices in the Papua New Guinea	15
/.	exclusive economic zone (EEZ), 2007	16
8.	Annual numbers of sets by set type for the purse seine fishery in the Papua New Guinea	10
0.	exclusive economic zone, 1983–2007	17
9.	Total purse seine catches of skipjack and yellowfin tuna from archipelagic waters and	
	the entire Papua New Guinea exclusive economic zone, 1979–2007	17
10.	Annual catches of skipjack and yellowfin tuna (tonnes) by fleet for the purse seine	
	fishery operating in the Papua New Guinea exclusive economic zone, 1983-2007	18
11.	Species composition of log-sheet records (left-hand series) and observer records	
	(right-hand series) of purse seine catches from the main fleets operating in the Papua	
	New Guinea exclusive economic zone, 1998–2007 (including total observed catch	
	(tonnes, all species) for each fleet	19
12.	Average quarterly purse seine catch rates (tonnes per set) of skipjack and yellowfin	
	tuna by major flags within the Papua New Guinea exclusive economic zone, 1980-2007	20
13.	Average quarterly purse seine catch rates (tonnes per set) of skipjack and yellowfin	
	tuna by set type within the Papua New Guinea exclusive economic zone, 1980-2007	24
14.	Sea surface temperature, Southern Oscillation Index (SOI) and tuna catches by year in the	
	Papua New Guinea exclusive economic zone	25
15.	Average distribution of purse seine effort on anchored fish aggregation devices in the	
	Papua New Guinea exclusive economic zone, 2000–07	31
16.	Distribution of purse seine catch per unit effort (CPUE) on anchored fish aggregation	
	devices for skipjack (upper figure) and yellowfin (lower figure) tuna in the Papua	
	New Guinea exclusive economic zone, 2000–07	31
17.	Amalgamated skipjack length frequency (proportion of fish numbers) for the years	
	1998–2007 for associated and unassociated sets in the Papua New Guinea exclusive	
	economic zone	32
18.	Amalgamated yellowfin length frequency (proportion of fish numbers) for the years	
	1998-2007 for associated and unassociated sets in the Papua New Guinea exclusive	
	economic zone	32
19.	Amalgamated bigeye length frequency (proportion of fish numbers) for the years 1998–2007	
	for associated and unassociated sets in the Papua New Guinea exclusive economic zone	33
20.	Observer coverage by set type as percentage of total effort (top panel) and total observer	
	coverage (lower panel) in the Papua New Guinea exclusive economic zone	34
21.	Frequency of species observed in observer data records for the 30 most common species in	
	the Papua New Guinea exclusive economic zone	35
22.	Number of species recorded by set type as a proportion of the total number of sets observed	
	in the Papua New Guinea exclusive economic zone	36
23.	Attribution of catch by set type in the Papua New Guinea exclusive economic zone	36
24.	Productivity-susceptibility analyses (PSAs) by set type, using nominal catch (individuals	
	per set type, on a logarithmic scale) as the susceptibility score (y-axis) in the Papua New	
	Guinea exclusive economic zone.	37
25.	Catches and catch rates of non-target species by purse seiners from associated sets in the	
	waters of Papua New Guinea	38
26.	Amalgamated black marlin (upper panel) and blue marlin (lower panel) length frequency	
	(proportion of fish numbers) for 1998-2007 for associated and unassociated sets in the	
	Papua New Guinea exclusive economic zone	43

### Tables

1.	List of species observed to interact with the Papua New Guinea purse seine fishery	21
2.	Scores used in the productivity-susceptibility analysis	23
3.	Observations of marine mammal and turtle interactions in the Papua New Guinea purse	
	seine fishery	26
4.	Raised estimates of marine mammal and turtle interactions in the Papua New Guinea purse	
	seine fishery	27
5.	Statistics for zero-inflated lognormal (ZILN) models of purse seine catch rates	28
6.	Estimates of catches (tonnes) of non-target species of finfish by purse seiners in the waters	
	of Papua New Guinea	29

## Acknowledgments

In 2006 the Australian Centre for International Agricultural Research (ACIAR) funded a multi-year research project (FIS/2005/096) to assess the impact of the Papua New Guinea (PNG) purse seine fishery on bigeye, yellowfin and skipjack tuna stocks, with special focus on the impact of fish aggregation devices (FADs). The project was jointly undertaken by the Oceanic Fisheries Programme at the Secretariat of the Pacific Community (SPC), New Caledonia; the National Fisheries Authority (NFA), PNG; and the Pelagic Fisheries Research Program, University of Hawaii at Mānoa (UoH), United States of America. The Pelagic Fisheries Research Program is funded by Cooperative Agreement NA17RJ1230 between the Joint Institute for Marine and Atmospheric Research (JIMAR) and the National Oceanic and Atmospheric Administration (NOAA). The views expressed herein are those of the authors and do not necessarily reflect the views of NOAA or any of its subdivisions. The principal investigators for this research are Dr John Hampton (SPC), Dr Tony Lewis (SPC), Mr Augustine Mohiba (NFA) and Mr David Itano (UoH). PNG has implemented an extensive atsea and port observer program, and the analysis presented would not be possible without this program and the efforts of the individuals involved



Secretariat of the Pacific Community





### **Authors**

Simon Nicol, Tim Lawson, Karine Briand, David Kirby, Brett Molony, Don Bromhead, Peter Williams, Emmanuel Schneiter and John Hampton:

Oceanic Fisheries Programme Secretariat of the Pacific Community B.P. D5 – 98848 Noumea Cedex New Caledonia.

Ludwig Kumoru:

National Fisheries Authority PO Box 2016 Port Moresby Papua New Guinea

### Abbreviations

ACIAR	Australian Centre for International	NFA	National Fisheries Authority
	Agricultural Research	PNG	Papua New Guinea
aFAD	anchored fish aggregation device	PSA	productivity-susceptibility analysis
ANOSIM	analysis of similarity	SOI	Southern Oscillation Index
CPUE	catch per unit effort	SPC	Secretariat of the Pacific Community
dFAD	drifting fish aggregation device	WCPFC	Western and Central Pacific Fisheries
EEZ	exclusive economic zone		Commission
FAD	fish aggregation device	WCPO	western and central Pacific Ocean
FL	fork length	ZILN	zero-inflated lognormal

### Summary

In this report the purse seine fishery in the exclusive economic zone of Papua New Guinea (PNG) is characterised for both target and non-target species. Characterisation was based upon the different purse seine operating techniques used in the area, these being the setting of the net either on schools of tuna that were associated with a floating object (e.g. logs, whale sharks and fish aggregating devices (FADs)) or where the schools were not associated with any floating object. Characterisation of the target and non-target species catches was based on individual vessel log-sheet data as well as observer records for the non-target species. It comprised catch composition analysis, analysis of the vulnerability to fishing mortality, and estimation of catches and catch per unit effort for target and a subset of non-target species. The analysis demonstrated that the purse seine fishery in PNG has developed over the last 20 years in terms of both the total catch and the number of nations operating purse seiners within PNG's jurisdiction. Unassociated and log sets comprised the majority of effort within PNG, although anchored and drifting FAD sets comprised between 10% and 20% of all effort.

The fishery primarily targets skipjack and, to a lesser extent, yellowfin tuna. However, bigeye tuna are also caught, particularly from associated sets. The size composition on associated sets for the target species was lower than that observed on unassociated sets. The expansion of the purse seine fishery has resulted in an increase in the number of non-target species captured. The average estimated catch for non-target species per year was 2,740 tonnes. While the non-target species catch was higher on associated sets (67% of total catch), the majority of this mortality occurred on log sets. Based on restrictive assumptions, the analysis indicated that the purse seine fishery generally interacts with most non-target species infrequently by comparison with target species. For species where reported interactions are relatively high and biological productivity is low (e.g. silky shark and oceanic whitetip shark), and/or the life stage impacted is important for population growth (e.g. bigeye tuna), current levels of interaction with the fishery may be resulting in detrimental impacts upon their populations.

### Introduction

The tuna fisheries in the western and central Pacific Ocean (WCPO) produce approximately half of the world's tuna and are of high economic importance to Pacific island countries and territories. Throughout the WCPO, total annual catches of target tuna species (skipjack, yellowfin, bigeye and albacore tuna) are now above 2 million tonnes (t) (Williams and Terawasi 2008). The fishery comprises a variety of fishing activities, the most important of which are the industrial-scale purse seine, longline and poleand-line fisheries. Large catches are also made by numerous small fishing vessels employing a variety of fishing methods in the adjacent waters of the Philippines and Indonesia.

While the overall fishery is distributed widely from about 40°N to 40°S, by far the majority of the catch occurs in equatorial waters between about 10°N and 10°S (Figure 1). In this region catches are dominated by purse seiners, catching mainly skipjack (*Katsuwonus pelamis*) and yellowfin (*Thunnus albacares*) tuna, with a smaller catch of bigeye tuna (*Thunnus obesus*). Purse seiners have two main operational modes—setting nets on schools associated with floating objects such as drifting logs, and anchored or drifting fish aggregation devices (FADs); and setting on free-swimming (or unassociated) schools of skipjack and mediumlarge yellowfin. These associated sets tend to catch larger quantities of small, juvenile yellowfin and bigeye tuna. Longliners target adult bigeye and yellowfin tuna in this region and at higher latitudes.

The waters comprising the exclusive economic zone (EEZ) of Papua New Guinea (PNG) are an extremely productive tuna fishing area. Catches in this zone have averaged about 250,000 t/year over the past decade, peaking at approximately 466,000 t in 2007 (Kumoru 2008). Most of this catch has been taken by foreign-licensed and locally based purse seiners, although a locally based longline fleet also operates in the southern part of the EEZ. The purse seine fishery operating in PNG waters is one of the largest in the WCPO, representing approximately 20% of recent purse seine catches from the entire WCPO. This fleet has been dominated by vessels operating under the Federated States of Micronesia (FSM) Agreement plus vessels from Korea, the Philippines, Taiwan, the United States of America (USA) and Vanuatu. The purse seine fishery in PNG is strongly dependent on sets on floating objects, in particular logs, and drifting FADs (dFADs) and anchored FADs (aFADs), collectively called 'associated sets' (Figures 2, 3). Fishing on associated sets results in a greater proportion of the catch consisting of juvenile yellowfin and bigeye tuna by comparison with unassociated sets. There is also significant catch of other species taken in all set types.

The National Fisheries Authority (NFA) of PNG implements an observer program, with high coverage rates of the purse seine fishery (86% in 2007; Kumoru 2008), that offers the opportunity to document levels and variability of catches of non-target species (i.e. species other than skipjack and

yellowfin tuna) in purse seine sets. This report uses observer data, along with log-sheet data submitted by the fishing companies, to characterise the catches of target and non-target species from purse seine fishing in PNG. This includes:

- a summary of the purse seine fishery in PNG for the purpose of reviewing the operations and identifying any recent developments and trends
- estimates of time trends in catches and catch rates for a subset of non-target species or species groups
- a productivity-susceptibility analysis (PSA) to qualitatively rank the 'vulnerability' of all nontarget species or species groups to the impacts of purse seine fishing.

This information will allow fishery managers to undertake a preliminary assessment of the impact of the fishery on non-target species, and will assist in the development of appropriate management responses if they are required.

### Methods

### **Classification of set types**

There are nine different set types recorded by scientific observers when describing purse seine fishing operations in PNG. These were generally grouped as follows for the analysis undertaken in this study:

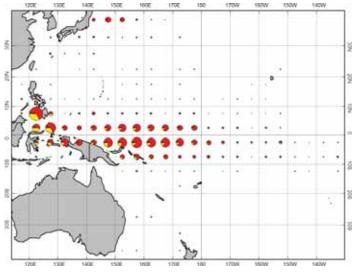


Figure 1. Distribution of skipjack (red), yellowfin (yellow) and bigeye (blue) tuna catch, 2000–07, in the waters of the western and central Pacific Ocean Source: SPC aggregate public domain data

- unassociated sets and feeding on baitfish (combined)
- log sets
- · drifting FADs
- · anchored FADs.

Live whale, live whale shark, other and combined whale–whale shark–porpoise sets were generally excluded. The exception was during the estimation of nominal catch estimates for marine mammals (where sets on live whales are reported) and for turtles (where these set types have been aggregated as 'other' sets).

Where no information was provided on set type, the data were excluded from the analysis.

## Characterisation of target species and the PNG purse seine fishery operations

Characterisation of the purse seine fishery was based on individual vessel log-sheet data held by the Secretariat of the Pacific Community (SPC). During recent years the log-sheet coverage has been very high (>80%) for the main fleets operating within the PNG EEZ (Kumoru and Koren 2006, 2007; Kumoru 2008). However, prior to 1990, log-sheet coverage rates were lower and, consequently, the actual levels of catches and fishing effort for this period were likely to be underestimated by log-sheet data. Logsheet data were considered complete up to the end of 2007. Only preliminary data were available from 2008, and these data were not used. Catch was summarised in tonnes (t) and effort as the number of successful sets. Catch rates (catch per unit effort (CPUE) as t/set) of the major tuna species were examined by fleet and set type. Information on aFAD locations was sourced from NFA.

#### Non-target species characterisation

Characterisation of the non-target species associated with purse seine fishing in PNG was based on observer records that are contained within the SPCmanaged Observer Database Query System. For the past 15 years PNG has implemented a program for the training of observers and their placement on board fishing vessels. Coverage as a proportion of effort has increased over recent years. In 2008 the parties to the Nauru Agreement, which includes PNG, agreed to implement 100% coverage of purse seine fisheries occurring in their EEZs.

Characterisation of the non-target species was undertaken in three parts:

1. catch composition analysis for 2006, the most recent year for which available observer data are considered to be comprehensive

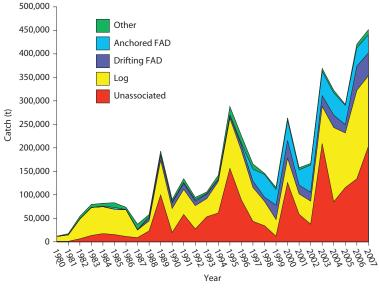


Figure 2. Purse seine catch in the Papua New Guinea exclusive economic zone by set type, 1980–2007
 Source: SPC log-sheet data Note: t = tonnes; FAD = fish aggregating device

- 2. an analysis of the vulnerability to fishing mortality (2006 observer data only)
- 3. estimation of catches and CPUE for a subset of non-target species, using observer data from 1995 to 2006.

### Catch composition analysis

Data were extracted from the Observer Database Query System for 1995 to 2006 in order to summarise the observed catch composition in PNG and examine the frequency of encounter for each reported non-target species. Data from 2006 were used to assess species richness and compare species composition among set types. Differences in species composition between associated and unassociated sets were assessed using analysis of similarity (ANOSIM) to determine if differences in species assemblage were statistically significant. Data were square-root transformed and standardised using the Wisconsin double standardisation procedure. A matrix of pair-wise dissimilarities between the samples was constructed using the Bray-Curtis dissimilarity metric. The ANOSIM was computed with 1,000 permutations using the 'R' (R Development Core Team 2007) add-in package 'vegan' (Oksanen et al. 2007).

### *Vulnerability posed by fishing mortality on nontarget species*

The vulnerability of non-target species to fishing mortality was assessed using PSA (Stobutzki et al. 2001). PSA is a semi-quantitative, indicator-based method that uses biologically pertinent parameters and available fisheries data. It comparatively ranks the potential impact of a fishery on multiple species, given their biological characteristics and the extent and characteristics of their interactions with the fishery.

The *productivity* component of the analysis uses biological attributes for each species to derive an indicator of the species population's resilience to fishing mortality. Animals that are long lived, slow growing, late maturing and have low natural mortality are considered to have low biological productivity (i.e. low population growth rates); whereas short-lived, highly fecund, early maturing animals with high natural mortality have higher biological productivity. Populations of particular species that have low biological productivity are assumed to be at greater risk of negative impacts due to additional mortality, such as that caused by fishing. In this analysis natural mortality, growth rate, maximum length, maximum age and age at

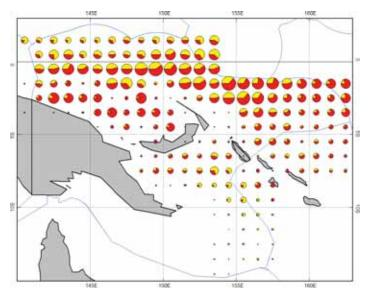


Figure 3. Distribution of purse seine catch by associated (red) and unassociated (yellow) sets in the Papua New Guinea exclusive economic zone, 2000–07 Source: SPC aggregate public domain data

maturity were used to generate a productivity score for each species observed in the purse seine fishery in 2006. These biological attributes were standardised between 0 and 1, and the average of the attributes used as a 'productivity score', such that species with high biological productivity have a low score and those with low biological productivity have a high score.

The *susceptibility* component for each species was the nominal catch estimate on a common log scale, based on the assumption that the likelihood and extent of negative impacts, on a scale from depletion to extinction, is correlated with catch. Ideally, statistical modelling methods would be used to account for the various sources of variability and error in the estimation of catch. However, multiple species analysis such as PSA requires that the same method be applied for each species in the analysis. Due to data limitations for most species, a statistical estimation procedure is not possible for all species. In this analysis, raised catch estimates were calculated from the number of observations, given that the per cent coverage of the fleets by observers is known.

## Raised catch estimate = number of observations × 1/(observer coverage)

Ideally, calculation of the susceptibility score would also take into account:

- the proportion of the population encountering the gear/fishery, i.e. the horizontal and vertical range of the population, and the overlap of these with the fishery. These overlaps will vary on temporal scales (i.e. diurnal, seasonal, interannual, decadal)
- the life stage(s) caught and their relative importance for population growth
- the likelihood of death as a result of encountering the gear. This likelihood is determined by two factors:
  - capture likelihood once the gear is encountered, which is dependent on the behavioural tendency and physical capacity of the species to avoid the gear and the fishers' targeting ability in the presence of multiple species
  - mortality likelihood once the capture has occurred, which is dependent on retention rates (i.e. if the species has some economic value, including immediate subsistence of the fishers), condition at release (i.e. if the species has not been visibly damaged during capture or handling) and post-release mortality (i.e. if the

species has not been invisibly damaged during handling)

• historical and other cumulative impacts (i.e. from other fisheries impacting on the same species population at the same time), and the relationship between the adult stock, the environment and recruitment levels for each species.

However, while these sources of variability and uncertainty are recognised, data allowing this level of detail to be incorporated for all species do not presently exist.

The productivity and susceptibility scores can be plotted against each other and the Euclidean distance from the origin of the graph (i.e.  $\sqrt{S^2 + P^2}$ ) calculated for each species, giving an overall risk score. Species can then be ranked according to either their susceptibility or productivity scores or the overall risk score.

### Catch and CPUE estimation

While the observer coverage in PNG has improved over the last 5 years, the information available is currently insufficient to statistically estimate catches of non-target species with a high degree of confidence. To overcome this data limitation, a two-part modelling approach was applied.

In the first part, model-based predictors of the catch rate for each species reported as interacting with the PNG purse seine fishery were estimated for the entire Western and Central Pacific Fisheries Commission (WCPFC) Convention area using the observer data held by the SPC covering this area (Lawson 2007). The logistic and lognormal components of a zero-inflated lognormal (ZILN) model of the catch rate for each species or species group were fitted with the 'glm' function in the statistical analysis software 'R' (R Development Core Team 2007). The predicted variable was the logarithm of the catch rate for the observed trip, and predictors were school association (associated or unassociated), year, month, latitude, longitude, sea surface salinity, sea surface temperature and depth of the 20 °C isotherm. All numerical predictors were smoothed with cubic splines. The inclusion of predictors in the model, and the degrees of freedom for the smoothed predictors, were determined using a stepwise procedure that minimised the Bayesian Information Criterion. Where information was insufficient to estimate catch rates for particular species over the entire WCPFC Convention area, species data were combined into more general groups. Data limitations prevented the school association from being broken down to more specific categories.

In the second part, the ZILN models of catch rates were then applied to stratified effort data covering an area approximating the EEZ of PNG. Purse seine effort data were stratified by year, month, 2° of latitude, 5° of longitude and school association (associated or unassociated). For each time-area stratum, averages of the oceanographic variables were determined. Confidence intervals for the estimates of catches and catch rates were determined from a parametric bootstrap, i.e. from the 2.5% and 97.5% quantiles of catches and catch rates estimated by taking 1,000 random samples from the posterior distributions of estimates of the model coefficients. The median was taken to be the point estimate. The confidence intervals do not account for errors in the estimates of total effort and model uncertainty; hence, they underestimate the true uncertainty.

### **Results**

## Characterisation of PNG purse seine fishery operations and catches of target species

#### Fleet composition

Purse seine vessels from 13 nations have fished in the PNG EEZ over the last 30 years (Figure 4). Vessels from Japan, Korea, Taiwan, the Philippines and the USA commenced fishing in the PNG EEZ in

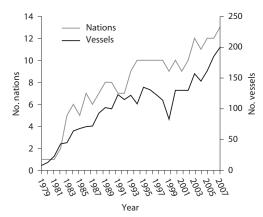


Figure 4. The number of purse seine nations and vessels by year in the Papua New Guinea exclusive economic zone, 1979–2007 Source: SPC log-sheet data

the early 1980s and dominated the purse seine fleet until the mid 1990s. The first PNG-flagged purse seine vessels commenced fishing in the EEZ in 1994. With ratification of the FSM Arrangement for purse seine fishing in 1995, fleets from certain other Pacific island nations commenced fishing in the PNG EEZ, including those from the FSM, Kiribati, Republic of the Marshall Islands and Solomon Islands. In recent years the purse seine fleet operating in the PNG EEZ has been dominated by vessels operating under the FSM Arrangement plus vessels from Korea, the Philippines, Taiwan, the USA and Vanuatu.

#### Fishing effort

Purse seine effort, defined here as the number of successful sets, increased rapidly during the 1980s and is currently dominated by fleets from PNG, Taiwan, the Philippines, Korea, Japan and the FSM (Figure 5). There have been large inter-annual fluctuations in the number of sets and their proportion by set type within the EEZ. However, the number of sets from archipelagic waters of the Bismarck Sea has steadily increased from the early 1990s, and now typically comprises 10–20% of all sets (Figure 6).

The maintenance of relatively high levels of effort by most major fleets in archipelagic waters of the Bismarck Sea coincides with the installation and maintenance of aFADs in this area (Figure 7). However, other set types, particularly unassociated sets and log sets, still dominate the overall purse seine effort in the EEZ (Figure 8).

#### Catch of target species

Purse seine catches in the PNG EEZ have been dominated by skipjack tuna (Figure 9), although significant quantities of yellowfin tuna have also been reported. While there have been fluctuations in purse seine catches from the PNG EEZ through time, they have generally increased and exceeded 200,000 t of skipjack since 2003. Catches have generally reflected the amount of effort in the EEZ, being dominated by the fleets of PNG, Taiwan and Korea in recent years. However, catches of tunas by the USA purse seine fleet have been significant in years when the fleet operated in the EEZ (Figure 10).

Catches of skipjack within archipelagic waters have been steadily increasing since 1997, exceeding more than 35,000 t in recent years (Figure 9). Catches of yellowfin within archipelagic waters have shown inter-annual variations; however, yellowfin catches from the Bismarck Sea have represented approximately 20–25% of total catches from the EEZ since 2000 (Figure 9). Catches of yellowfin from archipelagic waters have also steadily increased since 1997 and have averaged more than 10,000 t/year since 2000 (Figure 9). Catches of bigeye reported in log-sheet data have generally been less than 1,000 t/year. However, as

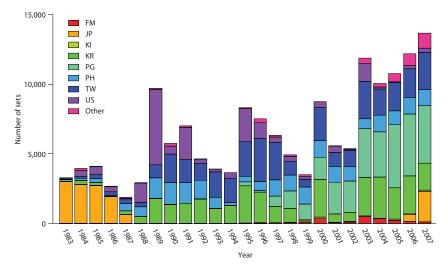


Figure 5. Annual numbers of sets by fleet for the purse seine fishery in the Papua New Guinea exclusive economic zone, 1983–2007 Source: raised log-sheet data held by SPC
Float ecdear EM = Federated States of Microposite IB = Japan: KL = Kiriheti, KB

Fleet codes: FM = Federated States of Micronesia; JP = Japan; KI = Kiribati; KR = Korea; PG = Papua New Guinea; PH = the Philippines; TW = Taiwan; US = United States; Other = vessels from Australia, China, Indonesia, Marshall Islands, Mexico, New Zealand, Soviet Union, Solomon Islands and Vanuatu

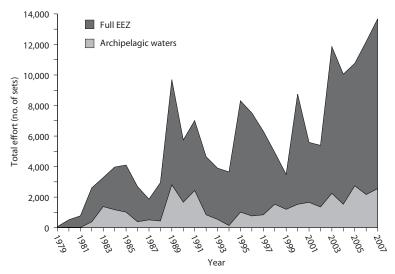


Figure 6. Annual number of sets from archipelagic waters and the entire Papua New Guinea exclusive economic zone (EEZ), 1979–2007 Source: SPC log-sheet data

most bigeye and a proportion of yellowfin captured from FAD sets are relatively small (less than 80 cm in length), they are often difficult to identify (Itano and Fukofuka 2005), and bigeye catches are likely to be grossly underestimated due to difficulties with identification (Lawson 2003). This is supported by observer records from purse seine vessels, where substantially higher proportions of bigeye were reported in catches in comparison to those recorded on the corresponding log-sheets (Figure 11). A similar situation exists in regard to yellowfin tuna, with evidence of significant under-reporting evident in log-sheet data supplied by some fleets. Furthermore, current observer sampling procedures result in a non-quantified bias in the species composition and length-weight data collected that significantly reduces the precision of this data (Lawson 2008). Consequently, purse seine catches of bigeye in the PNG EEZ have been estimated to be between 4,000 and 9,000 t/ year since 1997. Bigeye catches of this magnitude are very significant in the WCPO, where

recent total catches of bigeye have been estimated to be between 80,000 and 100,000 t/year since 1997.

### Catch rates of target species

Skipjack CPUEs fluctuated around 20 t/set up to the early 1990s for most fleets (Figure 12) but, from the mid 1990s, steadily increased for the PNG and Taiwan fleets to 30 to 40 t/set. This increased CPUE coincided with the development of the aFAD fishery. CPUE has also increased but to a lesser extent for the Korean fleet, which has reported very low levels of FAD use. Skipjack CPUEs were generally highest from sets on dFADs and lower from sets on unassociated schools (Figure 13). Since the late 1990s, however, skipjack CPUEs from unassociated sets have increased to be similar to CPUEs from aFAD sets (Figure 13).

Yellowfin CPUEs have been lower than those for skipjack in all years, with catches by most fleets averaging around 10 t/set (Figure 12). Yellowfin CPUEs from aFAD sets have been relatively high and stable since the late 1990s, with catches from

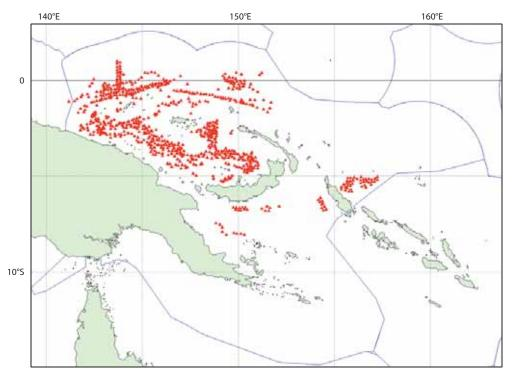


Figure 7. Position of licensed anchored fish aggregation devices in the Papua New Guinea exclusive economic zone (EEZ), 2007 Source: data supplied by NFA

aFADs being less variable than those from unassociated sets (Figure 13). There have been recent declines in yellowfin CPUE from dFAD and log sets (Figure 13). The results of the set type comparisons (Figure 13) of CPUEs showed that aFADs have been an important component of the PNG purse seine fishery for stabilising catch rates of both skipjack and yellowfin tuna.

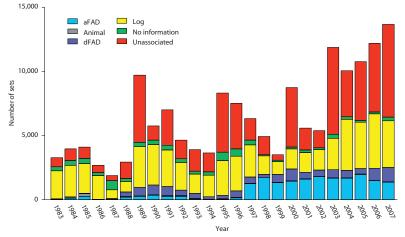


Figure 8. Annual numbers of sets by set type for the purse seine fishery in the Papua New Guinea exclusive economic zone, 1983–2007 Source: raised log-sheet data held by SPC

Set type codes: aFAD = sets on anchored fish aggregation devices; Animal = sets on whales, whale sharks and other live animals; dFAD = sets on drifting fish aggregation devices; Log = sets on logs; No information = no set type information recorded on the log-sheet; Unassociated = sets on unassociated tuna schools or tuna schools associated with baitfish

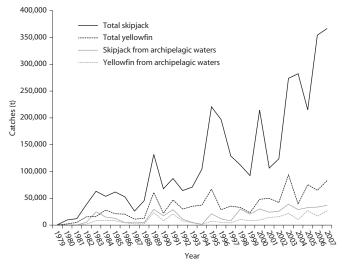


Figure 9. Total purse seine catches of skipjack and yellowfin tuna from archipelagic waters and the entire Papua New Guinea exclusive economic zone, 1979–2007 Source: SPC log-sheet data

Figure 14 demonstrates the shifting of the tropical convergence zone (approximated by the location of the 29 °C isotherm at the equator) seasonally and with shifts in climate state (El Niño – La Niña conditions), which are indicated by the Southern Oscilla-

tion Index (SOI). It also highlights correlations between these changes and movement of tropical purse seine fleets in the equatorial WCPO, and the subsequent impact of these movements on purse seine catch and effort inside the PNG EEZ.

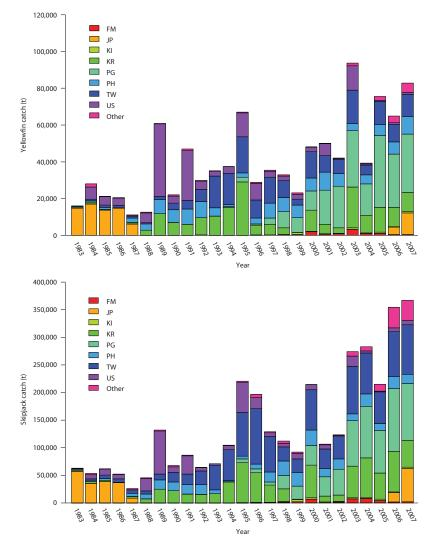


Figure 10. Annual catches of skipjack and yellowfin tuna (tonnes) by fleet for the purse seine fishery operating in the Papua New Guinea exclusive economic zone, 1983–2007

Source: raised log-sheet data held by SPC

Fleet codes: FM = Federated States of Micronesia; JP = Japan; KI = Kiribati; KR = Korea; PG = Papua New Guinea; PH = Philippines; TW = Taiwan; US = United States; Other = vessels from Australia, China, Indonesia, Marshall Islands, Mexico, New Zealand, Soviet Union, Solomon Islands and Vanuatu

### Anchored FAD fishery

In the PNG EEZ, aFADs are licensed by individual fishing companies and the position of each aFAD is registered (NFA 2003). Most are located in the archipelagic waters of the Bismarck Sea (Figure 7) and a small number are deployed in the Solomon Sea immediately south of New Britain. The Morgado Square, to the north-west of New

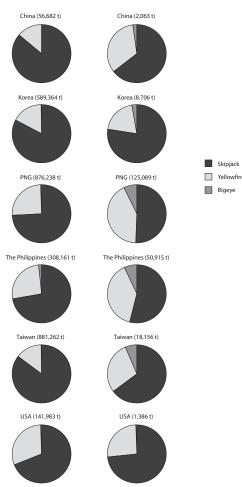


Figure 11. Species composition of log-sheet records (left-hand series) and observer records (right-hand series) of purse seine catches from the main fleets operating in the Papua New Guinea exclusive economic zone, 1998–2007, including total observed catch (tonnes, all species) for each fleet

Source: log-sheet and observer databases held at SPC

Ireland, has been designated as an area where aFADs are prohibited. Most purse seine sets on aFADs have been reported from the central regions of the Bismarck Sea, with far fewer sets in the northern areas of the Solomon Sea (Figure 15).

On average, the distribution of aFAD CPUE for skipjack is consistent across most of the PNG EEZ (Figure 16). The CPUE has been higher for skipjack in some small areas in the northern and eastern sectors of the EEZ. Yellowfin aFAD CPUE has, on average, been higher in the area to the immediate north of New Britain and some small areas along the northern border on the EEZ in comparison to all other areas in the EEZ (Figure 16).

### Length composition of target species

Observer and port-sampling data were used to examine the length frequency of the major tuna species in purse seine catches from the PNG EEZ. The median size of skipjack has been larger for those captured in unassociated sets in comparison to associated sets (Figure 17). The modal size of skipjack has usually averaged 45–50 cm fork length (FL). Very few skipjack below 30 cm FL or above 70 cm FL have been captured.

Generally, the purse seine fishery captured two or more clear modes of yellowfin from the PNG EEZ (Figure 18). Catches from unassociated sets have been dominated by fish from three modal sizes—50–70 cm FL, 80–100 cm FL and 110–130 cm FL. In contrast, yellowfin catches from associated sets have been dominated by a strong mode at 50–60 cm FL. Larger yellowfin are captured less often from associated sets compared to unassociated sets. However, a second mode at 70–90 cm FL is present in associated sets.

Bigeye captured by the purse seine fishery in the PNG EEZ were generally less than 70 cm FL (Figure 19), with a large mode at approximately 50–60 cm FL. The size distributions of bigeye from both unassociated and associated sets are similar, although far fewer bigeye have been measured from unassociated sets.

## Characterisation of non-target species associated with the purse seine fishery in PNG

#### Catch composition analysis

Current observer coverage is biased towards aFADs given current effort (Figure 20). The number of unsuccessful sets reported by observers whereby the gear was set but no or limited tuna catch resulted was approximately 45% for unassociated sets and approximately 5% for associated sets.

A complete list of species observed to interact with the purse seine fishery is presented in Table 1. In each set type the target species dominated the observer records (Figure 21). Rainbow runners, mahi mahi, silky sharks, mackerel scad, frigate tuna, oceanic trigger fish, bullet tuna and barracudas were typically observed in >10% of observed associated sets, whereas the observation rate for non-target species in unassociated sets was typically <5% (Figure 21). The number of species recorded per set varied between set types (Figure 22). The median number of species recorded for unassociated sets was 2, aFAD sets was 5, dFAD sets was 6 and log sets was 7. On average, 33% of the catch of nontarget species could be attributed to unassociated sets and 67% to associated sets, with log sets responsible for 46% of non-target fishing mortality (Figure 23). Statistically significant differences were detected among the species assemblages of unassociated sets, log sets, aFAD sets and dFAD sets (ANOSIM R statistics: 0.041, significance <0.001; however, the R statistic was small).

### Vulnerability of non-target species to fishing mortality

The PSA confirms that skipjack, yellowfin and bigeye tuna are highly susceptible to purse seine fisheries (Figure 24, Table 2). Frigate tuna (FRZ) and rainbow runner (RRU) also scored highly on the susceptibility axis and were caught in a much higher proportion in associated sets than in unassociated sets. Marine mammals (toothed whale and dolphin), turtle and whale shark were the least productive groups on the productivity axis. Catches for these species were estimated to be relatively low (Table 3, Table 4). Silky shark (FAL) and blue marlin (BUM) were also ranked with low productivity; however, their capture was relatively high (>20,000 individuals per year) in all set types. Patterns in risk were evident between different set types. Log sets appear to pose the greatest risk to dolphins, while whale sharks were rarely encountered in association with aFADs.

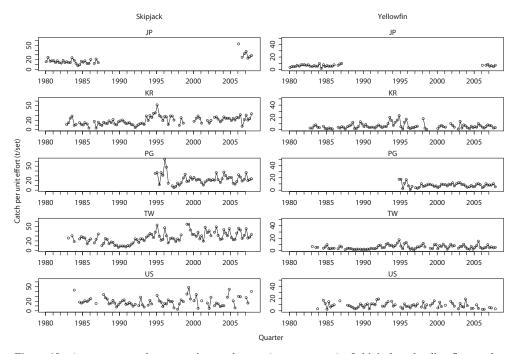


Figure 12. Average quarterly purse seine catch rates (tonnes per set) of skipjack and yellowfin tuna by major flags within the Papua New Guinea exclusive economic zone, 1980–2007
Source: log-sheet data held at SPC
Flag codes: JP = Japan; KR = Korea; PG = Papua New Guinea; TW = Taiwan; US = United States

Table 1. List of species observed to interact with the Papua New Guinea purse seine fishery

Abude/duty sexatilis         COM         Spanish mackerel           Abude/duty sexatilis         COM         Spanish mackerel           Thumuns alalunga         CXS         Bigeye trevally           acket         Aluterus monoceros         DBO         Bigeye trevally           acket         Aluterus monoceros         DBO         Bigeye trevally           acket         Aluterus seripus         DCO         Common dophin           Carcharhinus albimarginatus         DCO         Common dophin           Carcharhinus albimarginatus         DCO         Common dophin           Sphyraena jelto         DNR         Porpoises (unidentified)           Sphyraena jello         DOL         Mali mali           Sphyraena jello         DOL         Mali mali           Sphyraena putnaniae         DOL         Mali mali           Sphyraena putnaniae         DOL         Dogotoh tuna           Baroidimorpia         DNR         Riso's dolphin           Sphyraena putnaniae         DOL         Dogotoh tuna           Baroidimorpia         DNR         Riso's dolphin           Sphyraena putnaniae         DOL         Dogotoh tuna           Reverse         Sphyraena putnaniae         DNR           Sphyraena putnaniae<	Species code	Species name	Species scientific name	Species code	Species name	Species scientific name
Albacore         Thumus aldunga         CXS         Bigeye trevally           Unicom leatherjacket         Unerrus monceros         CXS         Bigeye trevally           Stroited leatherjacket         Altrerus monceros         DBO         Bigeye trevally           Stroitentel atherjacket         Altrerus monceros         DBO         Bigeye trevally           Stroitentel atherjacket         Altrerus monceros         DCO         Common dolphin           Stroitente         Creater amberjack         DCO         Common dolphin           Creater amberjack         Carcharhinus albimaryinatus         DCO         Common dolphin           Creater amberjack         Carcharhinus amb/yrhynchos         DCI         Mahi mahi           Barracuda         Sphyraem primaria         DOL         Mahi mahi           Barracuda         Sphyraem primariae         DOL         Mahi mahi           Barracuda         Sphyraem primariae         DOL         Mahi mahi           Barracuda         Barracuda         DOL         Mahi mahi	ABU	Sargent major	Abudefduf saxatilis	COM	Spanish mackerel	Scomberomorus commerson
Unicorn leatherjacketAlterus monocerosCZSBigeye trevallyUnicorn leatherjacketAlterus scriptusStribbled leatherjacketAlterus scriptusBigeye trevallyStrobbled leatherjacketAlterus scriptusStrotsmouted lanceffishStrotsmouted lanceffishDOCCommon dophinShortsmouted lanceffishAlterus scriptusDOCDog fishesDOCDog fishesShortsmouted lanceffishCreater amberjackStrota tymeDOCDog fishesDOCDog fishesCreater amberjackSeriola apnStrota tymeDOCDog fortunaBarracudaDOCDog fortunaShytraena jelloSphyraena jelloDOCDOCDog tooth tunaBarracudaShytraena jelloDOCDog tooth tunaBarracudaSphyraena jelloDOCDOCDog tooth tunaBarracudaShytraena jelloDOCDog tooth tunaBarracudaShytraena jelloDOCDOCDog tooth tunaEAWFALFALFALBarracudaShytraena punumiaeDOCDOCDog tooth tunaBarracudaShytraena punumiaeBarracudaShytraena punumiaeDOCDOCDog tooth tunaBarracudaBarracudaShytraena punumiaeDOCDOCDog tooth tunaBarracudaShytraena punumiaeDOCDog tooth tunaBarracudaShytraena punumiaeDOCDog tooth tunaBarracudaBarracudaShytraena punumiaeDOCDog tooth tunaBarracudaBarracuda<	ALB	Albacore	Thunnus alalunga	CXS	Bigeye trevally	Caranx sexfasciatus
Scribbled leatherjacketAluerus scripusDBOBorttenose dolphinSilvertig blactfishAluerus scriputsDCOCommon dolphinSilvertig blactfishCreater amberjackBorttenose dolphinDCOCommon dolphinSilvertig blactfishCreater amberjackDCOCommon dolphinLongsnouted lancetfishAlepixaurus previrvartisDCOCommon dolphinCreater amberjackSeriola dumeriliDKKLeatherback turtleSeriola dumeriliSphyraena plinDDPPorpoisse (unidentified)BarraudaSphyraena plinDOIDOIDog fishesBarraudaSphyraena punamizeDOIDOIDog onth tunaBarraudaSphyraena punamizeDDPDOIDog fishesBarraudaSphyraena punamizeDDSDog fishesDog fishinsBarraudaSphyraena punamizeDDSDog fishinsDisky sharkBarraudaSphyraena punamizeDDSDog fishinsDisky sharkBarraudaSphyraena punamizeDDSDog footh tunaELFBarraudaSphyraena punamizeDDSDog fishinsDisky sharkBarraudaSphyraena punamizeDDSDog fishinsDisky sharkBarraudaSphyraena punamizeDDSDog fishinsDisky sharkBarraudaSphyraena punamizeDDSDog fishinsDisky sharkBarraudaSphyraena punamizeDDSDog fishinsDisky sharkBisgyceRuara sharkCarroharins sharkFAL<	ALM		Aluterus monoceros	CZS	Bigeye trevally	Caranx sexfasciatus
Shortsnouted lancetfishAlepisarurs brevirostrisDCOCommon dolphinShortsnouted lancetfishAlepisarurs feroxDIYPorcupine fishSintry blarkCarcharhinus albinarginatusDIYPorpoises (unidentified)Grey reef sharkSeriola dumeritDUPPorpoises (unidentified)Grey reef sharkSeriola appropriation phaticDOLMahi mahiAmberjacksSeriola spp.DOLMahi mahiSaracudaSphyreana jelloDOLMahi mahiBarracudaSphyreana jelloDOLMahi mahiBarracudaSphyreana jelloDOLMahi mahiBarracudaSphyreana jelloDOLMahi mahiBarracudaSphyreana jutamizeDUSDusky sharkBarracudasSphyreana sphDUSDusky sharkBarracudasShyryreana sphFALSilky sharkBarracudasShurt eraDUSDusky sharkBalack marlinMahara indicaDUSDusky sharkBalack marlinMahara indicaFALFilker whaleBalack marlinMadara indicaFALFilker whaleBalack marlinMahara indicaFANFilse killer whaleBalack in the sharkCarcharhinus melanopterusFILFilker whaleBigeyeBullet tunaBalack intra affacesFLYFilker whaleBalack interBalack interGarrabaraFLYFilker whaleBalack interBalack interGarrabaraGarrabaraBalack interBalack	ALN	Scribbled leatherjacket	Aluterus scriptus	DBO	Bottlenose dolphin	Tursiops truncatus
Silverting sharkCarcharhinus albimarginatusDGZDog fishesLongsonued lancetfishLongsonued lancetfishCarcharhinus albimarginatusDGZDog fishesLongsonued lancetfishSeriola dumeriliNKKLeanterback turtleGreater amberjackSeriola dumeriliDDLPorcupine fishAmberjacksSeriola spp.DDLMahi mahiBarracudaSphyreena jelloDOLMahi mahiBarracudaSphyreena jelloDOLMahi mahiBarracudaSphyreena jelloDOLMahi mahiBarracudaSphyreena putnamiaeDOSDog tod phinisBarracudaSphyreena putnamiaeDUSDusky sharkBarracudasSphyreena putnamiaeDUSDusky sharkBarracudasSphyreena putnamiaeDUSDusky sharkBarracudasSphyreena putnamiaeDUSDusky sharkBarracudasSphyreena putnamiaeDUSDusky sharkBarracudasSphyreena putnamiaeDUSDusky sharkBatrishesFALSiky sharkFALBatracudasSphyreena putnamiaeDUSDusky sharkBatracudasSphyreena putnamiaeDUSDusky sharkBatracudasSphyreena putnamiaeDUSDusky sharkBatracudasSphyreena putnamiaeDUSDusky sharkBatracudasBatracudasFALFispe tutnaBatracudasBatracudasFAWFispe tutnaBatracudasButer tutnaAuxis vocheiFL <trr< td=""><td>ALO</td><td>Shortsnouted lancetfish</td><td>Alepisaurus brevirostris</td><td>DCO</td><td>Common dolphin</td><td>Delphinus delphis</td></trr<>	ALO	Shortsnouted lancetfish	Alepisaurus brevirostris	DCO	Common dolphin	Delphinus delphis
Longsnouted lancetifshAlepisarurus feroxDIYPorcupine fishGreater amberjackGreater amberjackGreater amberjackDLPPorpoises (unidentified)Greater amberjackGreater amberjackSeriola spinDDLPorpoises (unidentified)AmberjacksSeriola spinDDLNahi mainBarracudaSprivarean jelloDDLMahi mainBarracudaSprivarean jelloDDLPorpoises (unidentified)BarracudaSprivarean jelloDDLDOIMahi mainBarracudaSphyraena putnamizeDDLDOIDogtooft tunaBarracudaSphyraena putnamizeDDLDOIDogtooft tunaBarracudasSphyraena putnamizeDDLDOILDogtooft tunaBarracudasSphyraena putnamizeDDLDOILDogtooft tunaBarracudasSphyraena putnamizeDDLDOILNahi maliBarracudasSphyraena putnamizeDDLDOILMahi maliBarracudasSphyraena putnamizeDDLDOILNahi maliBarracudasSphyraena putnamizeDDLDOILNahi maliBarracudasSphyraena putnamizeDDLDOILNahi maliBarracudasSphyraena putnamizeDDLPorcupises (unidentified)BarracudasSphyraena putnamizeDDLPorcupisesBarracudasBaracudasSphyraena putnamizeDDLPorcupisesBaracudasBaracudasSphyraena putnamizeEALFALBiseytip reef shark <td>ALS</td> <td>Silvertip shark</td> <td>Carcharhinus albimarginatus</td> <td>DGZ</td> <td>Dog fishes</td> <td>Squalidae</td>	ALS	Silvertip shark	Carcharhinus albimarginatus	DGZ	Dog fishes	Squalidae
Greater amberjackSeriola dumeriliDKKLeatherback turtleGrey reef sharkGrey reef sharkGrey reef sharkSeriola spinAmberjacksSeriola spinDOLMahi mahiAmberjacksShyraena giloDOLMahi mahiBarracudaSphyraena giloDOLMahi mahiBarracudaSphyraena giloDOLMahi mahiBarracudaSphyraena giloDOLDogtooh tunaBarracudasSphyraena putamiaeDUSDogtooh tunaBarracudasSphyraena spn.DUSDosky sharkBarracudasSphyraena spn.DUSDusky sharkBarracudasSphyraena spn.DUSDusky sharkBarracudasShyraena spn.DUSDusky sharkBarracudasBartacutasDUSDusky sharkBartacudasShyraena spn.DUSDusky sharkBartacutasBacktip reef sharkFALSilky sharkBaleck marlinBaleck marlinDUSDusky sharkBaleck marlinBalack marlinDUSDusky sharkBalack marlinBalack marlinCarcherinus melampterusFLFFlying fishesBandi speciesBauteraGrama spn.GBAGreeta barracudaBalack marlinPrionace glatacaGIAGreeta barracudaGlamasButer tunaButeratAuxis rocheiFLFFlying fishesButer tunaBigeye thresherAuxis rocheiGIAGreeta barracudaBigeye thresherAuxis rocheiGrama	ALX	Longsnouted lancetfish	Alepisaurus ferox	DIY	Porcupine fish	Diodon hystrix
Grey reef sharkGrey reef sharkCarcharhinus amblyrhynchosDLPPorpoises (unidentified)AmberjacksSeriola spp.DOLMali mahiBarracudaSphyraena pitaDOLMali mahiSystates and mantasSphyraena pitaDOLMali mahiBarracudaSphyraena pitaDOLDOLMahi mahiShyraena pitaDORDORDORDogtooth tunaBarracudaSphyraena pitaDOSDogtooth tunaBarracudasSphyraena spp.DUSSpatky sharkBartishesPlatax teiraDUSDusky sharkBartishesPlatax spp.DUSDusky sharkBartishesPlatax spp.DUSDusky sharkBlack malinMakaria nificcaFLFFlying fishesBlack maliBulte tunaAuxis rocheiGBAGreat barracudaBulte tunaBuulet tunaAuxis rocheiGLTGolden trevallyBlack maltAuxis rocheiGEMGen fishGen fishButterfy tunaButterfy tuna / kingfishKNWKiller whaleButterfy tuna / kingfishGasterorisam and andGire ta barracudaBigeye thresherAuxis rocheiGLTGolden trevallyButterfy tuna / kingfishGasterorisam andGITGolden trevallyBigeye thresherAuxis rocheiGTGolden trevallyBigeye thresherAuxis rocheiGTGolden trevallyBigeye thresherBigeye thresherAuxis rocheiGITBigeye thre	AMB	Greater amberjack	Seriola dumerili	DKK	Leatherback turtle	Dermochelys coriacea
AmberjacksSeriola sp.DOLMahi mahiBarracudaSphyraena jelloDOTDogooth tunaBarracudaSphyraena jelloDOTDogooth tunaBarracudaSphyraena jelloDOTDogooth tunaBarracudaSphyraena jelloDOTDogooth tunaBarracudaSphyraena putnamiaeDOTDogooth tunaBarracudaSphyraena putnamiaeDOTDogooth tunaBarracudasSphyraena putnamiaeDOLDogooth tunaBarracudasSphyraena sphPlatax sphFALSilky sharkBaracudasSphyraena sphFANFANFANBaracudasSphyraena sphFANFANFANBaracudasSphyraena sphFANFANFANBarchip reef sharkThumus obesusFLFFlifishesBlacktip reef sharkAnaira indicaFLYFlying fishesBullet unaBrand speciesBrand speciesFRIFrigate tunaBrand speciesBrand speciesBrandaGGAAGenfishBullet unaBullet unaKAWKawakawaKAWKawakawaBullet unaBullet unaGGAAGGIAGolden revallyBullet unaBullet unaBullet unaGGIAGolden revallyBullet unaBullet unaBullet unaGGAAGolden revallyBullet unaBullet unaGGAAGGAAGolden revallyBullet unaBullet unaBullet unaGarerordisanGGAABullet una<	AML	Grey reef shark	Carcharhinus amblyrhynchos	DLP	Porpoises (unidentified)	Delphinidae
BarracudaSphyraena jelloDOTDogtooth tunaRays, skates and mantasSphyraena jelloDOTDogtooth tunaBarracudaSphyraena punamiaeDUSDOSSpotted dophinsBarracudasSphyraena punamiaeDUSDUSDuS protect dophinsBarracudasSphyraena spp.FALSilky sharkBarracudasSphyraena spp.FALSilky sharkBartishesThumus obesusFALSilky sharkBacktip reef sharkDUSDUSDus sharkBigeyeThumus obesusFLFilefishesBlacktip reef sharkCarcharhinus melanopterusFLFilefishesBullet tunaAuxis rocheiFRFrigate tunaBullet tunaBullet tunaAuxis rocheiFRFrigate tunaBullet tunaBullet tunaGEMGemfishGemfishBullet tunaBullet tunaAuxis rocheiFRZFrigate tunaBullet tunaBulte tunaAuxis rocheiFRZFrigate tunaBullet tunaBulte tunaAuxis rocheiFRZFrigate tunaBulte tunaBulte sharkGEMGemfishGemfishGemfishButterfly tuna / kingfishGibm option signGIPCarabarracudaGibm optionButterfly tuna / kingfishGasterochisma melampusKTWKaw kawaKawButterfly tuna / Gasterochisma melampusKTWFrigerochismCarabarracudaButterfly tuna / kingfishGasterochisma melampusKTWFrigerochism	AMX	Amberjacks	Seriola spp.	DOL	Mahi mahi	Coryphaena hippurus
Rays, skates and mantasBaroidimorpha (Hypotramata)DRRRisso's dolphinBarracudaSphyraena putnamiaeDUSDusky sharkBarracudasSphyraena putnamiaeDUSDusky sharkBarracudasSphyraena putnamiaeDUSDusky sharkBarracudasSphyraena spp.FALSilky sharkBatrishesPlatax teiraDUSDusky sharkBatrishesPlatax and mantasSphyraena spp.FALSilky sharkBatrishesPlatax sph.FALSilky sharkBack marlinMataira indicaFLFliping fishesBack marlinMataira indicaFLFliping fishesBack marlinMataira indicaFLFliping fishesBarmid speciesBramid speciesBramid speciesFRFrigate tunaBullet tunaAuxis rocheiGBAGreat barracudaBullet tunaAuxis rocheiGEMGem fishBullet tunaRramidaeGTGolden trevallyBullet tunaRramidaeGTGolden trevallyBullet tunaRramidaeGTGolden trevallyBullet tunaRramidaeGTGolden trevallyButterfly tuna / kingfishRramidaeKAWKawakawaButterfly tuna / kingfishGalapagos sharkCaretorhinus galapagensisButterfly tuna / kingfishRationa melanpusKAWKawakawaButterfly tuna / kingfishGalapagos sharkCaretorhinus galapagensisButterfly tuna / kingfishCaretorhinus galapagensis	BAC	Barracuda	Sphyraena jello	DOT	Dogtooth tuna	Gymnosarda unicolor
BarracudaSphyraena putnamiaeDSPSpotted dolphinsLongfin batfishSphyraena putnamiaeDUSPusky sharkBarracudasSphyraena spp.FALSilky sharkBatfishesSphyraena spp.FALSilky sharkBatfishesSphyraena spp.FALSilky sharkBatckin reiraSphyraena spp.FANFalse killer whaleBigeyeThumus obexusFLFilefishesBlackin reefCarcharhinus melanopterusFLFiliping fishesBallet tumaAuxis rocheilFRFrigate and bullet tumasBullet tumaBrannid speciesBrannid speciesFRBullet tumaBurnerly tumaAuxis rocheilGBAGreat barracudaButterfly tuma / kingfishBrannidaeGITGolden trevallyButterfly tuma / kingfishBrannidaeGITGolden trevallyButterfly tuma / kingfishGalapagos sharkCarrancylaKAWButterfly tuma / kingfishCarranoplausKAWKawakawaButterfly tuma / kingfishGasterochisma melanpusKTWKiller whaleButterfly tuma / kingfishCarranoplausGEMGenfishGenfishButterfly tuma / kingfishCarranoplausKAWKawakawaButterfly tuma / kingfishCarranoplausKAWKawakawaButterfly tuma / kingfishCarranoplausKAWKawakawaButterfly tuma / kingfishCarranoplausKAWKawakawaButterfly tuma / kingfishCarranoplausCarranoplau	BAI	Rays, skates and mantas	Batoidimorpha (Hypotramata)	DRR	Risso's dolphin	Grampus griseus
Longfin batfishPlatax teiraDUSDusky sharkBarracudasSphyraena spp.FALSilky sharkBatfishesSphyraena spp.FALSilky sharkBigeyeThumus obesusFALSilky sharkBlack marlinBlack marlinFAWFANFalse killer whaleBlack inBlack inFLFFilefishesFLFFilefishesBlack inBullet tunaAuxis rocheiFRIFrigate tunaBullet tunaAuxis rocheiFRIFrigate tunaBullet tunaAuxis rocheiFRZFrigate tunaBullet tunaAuxis rocheiGBAGreat barracudaBullet tunaBrama spp.GBAGreat barracudaBullet tunaAlopias superciliosusKAWKawakawaButterfy tuna / kingfishBulue sharkGalapagos sharkBulue sharkGalapagos sharkCarrhonisusKAWBuluterfy tuna / kingfishRAWKAWButterfy tuna / kingfishGalapagos sharkButterfy tuna / kingfishCarrhonisusKAWButterfy tuna / kingfishCarrhonisusKAWButterfy tuna / kingfishBulu marlinButterfy tuna / kingfishCarrhonisusButterfy tuna / kingfi	BAN	Barracuda	Sphyraena putnamiae	DSP	Spotted dolphins	Stenella spp.
BarracudasSphyraena spp.BatfishesSphyraena spp.BatfishesFLFBatfishesFLFBigeyeThumus obesusBlack marlinMakaira indicaBlacktip reef sharkThumus obesusBlacktip reef sharkThumus melanopterusBlacktip reef sharkCarcharhinus melanopterusBlacktip reef sharkCarcharhinus melanopterusBlacktip reef sharkCarcharhinus melanopterusBlacktip reef sharkGBAGendishFRZPomfrets and ocean breamsBramidaeBlue sharkAuxis rocheiBlue sharkAuxis rocheiBlue sharkAlopias superciliosusBlue sharkAlopias superciliosusBlue sharkAlopias superciliosusBlue sharkAlopias superciliosusBlue sharkAlopias superciliosusButterfly tuna / kingfishGasterochisma melampusBlue marlinMakaira nigricansButterfly tuna / kingfishGasterochisma melampusBlue marlinPrionace glaucaBlue marlinPrionace glaucaBlue marlinPrenopsis anomalaButterfly tuna / kingfishCarcharhinus glangagensisButterfly tuna / kingfishCarcharhinus glangagensisButterfly tuna / kingfishCarcharhinus glangagensisButterfly tuna / kingfishPrenopsis anomalaButterfly tuna / kingfishCarcharhinus glangagensisCarangidae (trevallies)Carcharhinus glangagensisCarangidae (trevallies)Carangoides spp. und <tr< td=""><td>BAO</td><td>Longfin batfish</td><td>Platax teira</td><td>DUS</td><td>Dusky shark</td><td>Carcharhinus obscurus</td></tr<>	BAO	Longfin batfish	Platax teira	DUS	Dusky shark	Carcharhinus obscurus
BatfishesPlatax spp.BigeyeThumus obesusBigeyeThumus obesusBigeyeThumus obesusBlacktip reef sharkThumus obesusBullet tunaMakaira indicaBullet tunaMakaira indicaBullet tunaAuxis rocheiBullet tunaAuxis rocheiBullet tunaBramid speciesBramid speciesBramidaeButterfly tuna / kingfishGBAGreat barracudaGEMBigeye thresherAlopias superciliostusButterfly tuna / kingfishGitTGalapagos sharkCarcharhinus galancansSandbar sharkCarcharhinus galangaensisCarangidae (trevallies)Carcharhinus galangaensisCarangidae (trevallies)Carnagides sp.Carangidae (trevallies)Carnagides sp. and Caranx sp.Cocan triggerfishCarangoides sp. and Caranx sp.Cocan triggerfishCarnagides sp. and Caranx sp.Carangidae (trevallies)Carnagides sp. and Caranx sp.Carangidae (trevallies)Carnagides sp. and Caranx sp.Carangidae sp. and Caranx sp.LOBTriple-tailOcean triggerfishMAKMAKMako sharks	BAR	Barracudas	Sphyraena spp.	FAL	Silky shark	Carcharhinus falciformis
BigeyeThumus obesusFLFFilefishesBlack marlinMakaira indicaFLYFlying fishesBlacktip reef sharkCarcharhinus melanopterusFLYFlying fishesBlacktip reef sharkCarcharhinus melanopterusFRIFrigate unaBullet tunaMakaira indicaFRZFrigate and bullet tunasBramid speciesBramid speciesBramidaeGBAGreat barracudaBulle sharkPrinace glaucaGLTGolden trevallyButterfly tuna / kingfishGasterochisma melampusKAWKawakawaButterfly tuna / kingfishGasterochisma melampusKIWKiller whaleButterfly tuna / kingfishGasterochisma melampusKIWFiller whaleButterfly tuna / kingfishGasterochisma melampusKIWFiller whaleButterfly tuna / kingfishCarcharhinus glanggensisLECEscolarButterfly tuna / kingfishCarangoides spantDive ridley turtleButterfly tuna / kingfishCarangoides spantLOBTriple-tailOcean triggerfishCarangoides spp. and Caranx spp.LOBTriple-tailOcean triggerfishCarangoides spp. and Caranx spp.LOBTriple-tailOrent ri	BAT	Batfishes	Platax spp.	FAW	False killer whale	Pseudorca crassidens
Black marlinMakaira indicaFLYFlying fishesBlacktip reef sharkCarcharhinus melanopterusFRIFrigate tunaBullet tunaBramid speciesBramid speciesFRZFrigate and bullet tunasBramid speciesBramid speciesBramidaeGBAGreat barracudaBulle sharkPomfrets and ocean breamsBramidaeGEMGemfishPomfrets and ocean breamsBramidaeGEMGemfishGEMBlue sharkPrionace glauccaGLTGolden trevallyBlue sharkAlopias superciliostusKAWKawakawaBigeye thresherAlopias superciliostusKIWKiller whaleButterfly tuna / kingfishGasterochisma melampusKIWKiller whaleBut antlinPrionace glauccaGLTGolden trevallyBut antlinPrionace glauccaKIWKiller whaleBut antlinPremosusKTVDrummer (blue chub)But antlinPremosusKTCDrummer (blue chub)But antlinPremosusLECEscolarBut antlinPremosusLECEscolarCarangidae (trevallies)Carangoides spp. and Caranx spp.LOBTriple-tailOcean triggerfishCarangoides spp. and Caranx spp.LOBTriple-tailOcean triggerfishCarangoides spp. and Caranx spp.LOBTriple-tail	BET	Bigeye	Thunnus obesus	FLF	Filefishes	Cantherhines(=Navodon) spp.
Blacktip reef sharkCarcharhinus melanopterusFR1Frigate tunaBullet tunaBullet tunaFR2Frigate and bullet tunasBullet tunaBramid speciesBrama spp.GBAGreat barracudaBullet sharkAuxis rocheiGFMGEMGemfishPomfrets and ocean breamsBramidaeGEMGEMGemfishBulte sharkPrionace glaucaGLTGolden trevallyBigeye thresherAlopias superciliosusKAWKawakawaButterfly tuna / kingfishGasterochisma melampusKIWKiller whaleButterfly tuna / kingfishGasterochisma melampusKIWKiller whaleButterfly tuna / kingfishGasterochisma melampusKIWFiller whaleButterfly tuna / kingfishGasterochisma melampusKIWFiller whaleButterfly tuna / kingfishGasterochisma melampusKIWKiller whaleButterfly tuna / kingfishGasterochisma melampusKIWKiller whaleButterfly tuna / kingfishGasterochisma melampusKNCDrummer (blue chub)Butterfly tuna / kingfishCarcharhinus glanggensisLECEscolarButterflyCarangidae (trevallies)Carngoides spp. and Caranx spp.LOBTriple-tailOcean triggerfishCarngoides spp. and Caranx spp.LOBTriple-tailOcean triggerfishCanthidermis maculatusMAKMAk osharks	BLM	Black marlin	Makaira indica	FLY	Flying fishes	Exocoetidae
Bullet tunaHutst tunaBullet tunaBullet tunaBramid speciesBrama spp.Bramid speciesBrama spp.Bulte sharkBramidaeBulte sharkBramidaeBulte sharkBramidaeButterfly tuna / kingfishGem GemButterfly tuna / kingfishGasterochisma melampusButterfly tuna / kingfishCarenoraliaButterfly tuna / kingfishGasterochisma melampusButterfly tuna / kingfishGasterochisma melampusButterfly tuna / kingfishCarenoraliaButterfly tuna / kingfishCarenophus nigerCarangidae (trevallies)Carangoides spp. and Caranx spp.Carangidae (trevallies)Carangoides spp. and Caranx spp.Docen triggerfishCanthidermis maculatusMAKMako sharks	BLR	Blacktip reef shark	Carcharhinus melanopterus	FRI	Frigate tuna	Auxis thazard
Bramid speciesBrama spp.GBAGreat barracudaPomfrets and ocean breamsBramidaeGEMGemfishBlue sharkPrionace glaucaGLTGolden trevallyBigeye thresherAlopias superciliosusKAWKawakawaButterfly tuna / kingfishGasterochisma melampusKIWKiller whaleBlue marlinMakaira nigricansKIWPygmy killer whaleBut ardlinMakaira nigricansKPWPygmy killer whaleBut ardlinPrecific rudderfishPsenopsis anomalaLECEscolarSandbar sharkCarcharhinus plumbeusLECEscolarLong finned makoCarangidae (trevallies)Carangoides spp. and Caranx spp.LOBTriple-tailOcean triggerfishCanthidermis maculatusMAKMako sharks	BLT	Bullet tuna	Auxis rochei	FRZ	Frigate and bullet tunas	Auxis thazard, A. rochei
Pomfrets and ocean breamsBramidaeGEMGemfishBlue sharkBramidaeGETGemfishBlue sharkPrionace glaucaGLTGolden trevallyBigeye thresherAlopias superciliosusKAWKawakawaButterfly tuna / kingfishGasterochisma melampusKIWKiller whaleBlue marlinMakaira nigricansKIWPygmy killer whaleBute marlinMakaira nigricansKPWPygmy killer whaleBut marlinPsenopsis anomalaKYCDrummer (blue chub)Galapagos sharkCarcharhinus galapagensisLECEscolarSandbar sharkCarcharhinus plumbeusLECEscolarRudderfishCarangidae (trevallies)Carangoides spp. and Caranx spp.LOBTriple-tailOcean triggerfishCanthidermis maculatusMAKMako sharksMAK	BRA	Bramid species	<i>Brama</i> spp.	GBA	Great barracuda	Sphyraena barracuda
Blue sharkPrionace glaucaGLTGolden trevallyBigeye thresherAlopias superciliosusKAWKawakawaBigeye thresherAlopias superciliosusKAWKawakawaButterfly tuna / kingfishGasterochisma melampusKIWKiller whaleBlue marlinMakaira nigricansKIWPygmy killer whaleBute marlinMakaira nigricansKPWPygmy killer whaleBuc marlinMakaira nigricansKYCDrummer (blue chub)Bacific rudderfishCarcharhinus galapagensisLECEscolarSandbar sharkCarcharhinus plumbeusLEOOlive ridley turtleRudderfishCarangoides spp. and Caranx spp.LOBTriple-tailOcean triggerfishCanthidermis maculatusMAKMako sharks	BRZ	Pomfrets and ocean breams	Bramidae	GEM	Gemfish	Rexea solandri
Bigeye thresherAlopias superciliosusKAWKawakawaButterfly tuna / kingfishGasterochisma melampusKIWKiller whaleBut marlinMakaira nigricansKIWPygmy killer whaleBute marlinMakaira nigricansKPWPygmy killer whaleBute marlinMakaira nigricansKPWPygmy killer whaleButier tunderfishPsenopsis anomalaKYCDrummer (blue chub)Galapagos sharkCarcharhinus galapagensisLECEscolarSandbar sharkCarcharhinus plumbeusLEOOlive ridley turtleRudderfishCarangoides spp. and Caranx spp.LOBTriple-tailOcean triggerfishCanthidermis maculatusMAKMako sharks	BSH	Blue shark	Prionace glauca	GLT	Golden trevally	Gnathanodon speciosus
Butterfly tuna / kingfishGasterochisma melampusKIWKiller whaleBlue marlinMakaira nigricansKPWPygmy killer whaleBute marlinMakaira nigricansKPWPygmy killer whalePacific rudderfishPsenopsis anomalaKYCDrummer (blue chub)Galapagos sharkCarcharhinus galapagensisLECEscolarSandbar sharkCarcharhinus plumbeusLEOOlive ridley turtleRudderfishCarangoides spp. and Caranx spp.LOBTriple-tailOcean triggerfishCanthidermis maculatusMAKMako sharks	BTH	Bigeye thresher	Alopias superciliosus	KAW	Kawakawa	Euthynnus affinis
Blue marlinMakaira nigricansKPWPygmy killer whalePacific rudderfishPsenopsis anomalaKYCDrummer (blue chub)Galapagos sharkCarcharhinus galapagensisLECEscolarSandbar sharkCarcharhinus plumbeusLEOOlive ridley turtleRudderfishCarrangoides spp. and Caranx spp.LOBTriple-tailOcean triggerfishCanthidermis maculatusMAKMako sharks	BUK	Butterfly tuna / kingfish	Gasterochisma melampus	KIW	Killer whale	Orcinus orca
Pacific rudderfishPsenopsis anomalaKYCDrummer (blue chub)Galapagos sharkCarcharhinus galapagensisLECEscolarSandbar sharkCarcharhinus plumbeusLEOOlive ridley turtleRudderfishCarcharphus nigerLMALong finned makoCarangidae (trevallies)Carangoides spp. and Caranx spp.LOBTriple-tailOcean triggerfishCanthidermis maculatusMAKMako sharks	BUM	Blue marlin	Makaira nigricans	KPW	Pygmy killer whale	Feresa attenuata
Galapagos sharkCarcharhinus galapagensisLECEscolarSandbar sharkCarcharhinus plumbeusLEOOlive ridley turtleRudderfishCarcharbinus plumbeusLEOOlive ridley turtleRudderfishCarangoides spp. and Caranx spp.LOBTriple-tailOcean triggerfishCanthidermis maculatusMAKMako sharks	BUP	Pacific rudderfish	Psenopsis anomala	KYC	Drummer (blue chub)	Kyphosus cinerascens
Sandbar sharkCarcharhinus plumbeusLEOOlive ridley turtleRudderfishCentrolophus nigerLMALong finned makoCarangidae (trevallies)Carangoides spp. and Caranx spp.LOBTriple-tailOcean triggerfishCanthidermis maculatusMAKMako sharks	CCG	Galapagos shark	Carcharhinus galapagensis	LEC	Escolar	Lepidocybium flavobrunneum
Rudderfish         Centrolophus niger         LMA         Long finned mako           Carangidae (trevallies)         Carangoides spp. and Caranx spp.         LOB         Triple-tail           Ocean triggerfish         Canthidermis maculatus         MAK         Mako sharks	CCP	Sandbar shark	Carcharhinus plumbeus	LEO	Olive ridley turtle	Lepidochelys olivacea
Carangidae (trevallies) Carangoides spp. and Caranx spp. LOB Triple-tail Ocean triggerfish Canthidermis maculatus MAK Mako sharks	CEO	Rudderfish	Centrolophus niger	LMA	Long finned mako	Isurus paucus
Ocean triggerfish Canthidermis maculatus MAK Mako sharks	CGX	Carangidae (trevallies)	Carangoides spp. and Caranx spp.	LOB	Triple-tail	Lobotes surinamensis
	CNT	Ocean triggerfish	Canthidermis maculatus	MAK	Mako sharks	Isurus spp.

Species code	Species name	Species scientific name	Species code	Species name	Species scientific name
MAM	Marine mammal	Mammalia	SDX	Decapterus sp. – muroaji	Decapterus spp.
MAN	Manta rays	Mobulidae	SFA	Sailfish	Istiophorus platypterus
MAR	Marlin	<i>Makaira</i> spp.	SHK	Sharks	Elasmobranchii
MAX	Mackerel	Scombridae	SKJ	Skipjack	Katsuwonus pelamis
MEN	Black triggerfish	Melichthys niger	SKX	Sharks, rays, skates etc.	Allothumus fallai
MLS	Striped marlin	Tetrapturus audax	SLT	Slender tuna	Isurus oxyrinchus
MOX	Ocean sunfish	Mola mola	SMA	Short-finned mako	Sphyrna spp.
MSD	Mackerel scad / saba	Decapterus macarellus	SNX	Snappers, jobfishes nei	Ommastrephidae, Loliginidae
NAU	Pilot fish	Naucrates ductor	SPN	Hammerhead sharks	Tetrapturus angustirostris
OCS	Oceanic whitetip shark	Carcharhinus longimanus	squ	Squids	Dasyatidae
ODN	Toothed whales	Odontoceti	SRX	Rays, stingrays, mantas nei	Xiphias gladius
OIL	Oilfish	Ruvettus pretiosus	SSP	Short-billed spearfish	Taractichthys longipinnis
OTH	Other fish	Teleostii	STT	Rays (dasyatidae)	Trachinotus baillonii
PBF	Pacific bluefin tuna	Thunnus orientalis	SWO	Swordfish	Alopias spp.
PLS	Pelagic stingray	Dasyatis violacea	TAL	Big-scaled pomfret	Caranx spp.
PLZ	Right-eyed flounders	Pleuronectidae	TBA	Smallspotted dart	Balistidae
POA	Ray's bream	Brama brama	THR	Thresher sharks	Taractichthys steindachneri
PSC	Man-o-war fish	Psenes cyanophrys	TOE	Rays (torpedinidae, narkida	Eretmochelys imbricata
PSK	Crocodile shark	Pseudocarcharias kamoharai	TRE	Trevallies	Testudinata
HTH	Thresher	Alopias vulpinus	TRI	Oceanic triggerfish	Chelonia mydas
REL	Oarfish	Regalecus glesne	TST	Sickle pomfret	Atule mate
REM	Remora species	Remora spp.	HTT	Hawksbill turtle	Thunnini
RHN	Whale shark	Rhincodon typus	TTX	Marine turtle	Acanthocybium solandri
RMB	Giant manta	Manta birostris	TUG	Green turtle	Thunnus albacares
RMJ	Manta ray	Mobula japanica	TUM	Yellowtail scad	Seriola rivoliana
RMT	Chilean devil ray	Mobula tarapacana	TUN	Tuna	
RRU	Rainbow runner	Elagatis bipinnulata	WAH	Wahoo	
RZV	Slender sunfish	Ranzania laevis	YFT	Yellowfin	
SAP	Saury (sanma)	Cololabis saira	YTL	Longfin yellowtail	
SBF	Southern bluefin tuna	Thunnus maccoyii			

Table 1. (Cont'd) List of species observed to interact with the Papua New Guinea purse seine fishery

	Species scientific name	Species name	Productivity	Unassociated	Log	dFAD	aFAD
DLP	Delphinidae	Dolphins/porpoises	1.00	53	385	6	92
MAM	Mammalia	Marine mammal	1.00	60	26	6	8
ODN	Odontoceti	Toothed whales	1.00	120	77	6	19
RHN	Rhincodon typus	Whale shark	1.00	301		6	3
TTX	Testudinata	Marine turtle	0.85	57	45	20	15
BLIM	Makaira nioricans	Blue marlin	0.65	542	530	13.2	38
E A I	Prunut a nigi teans	Cilling chould	19.0	240	030 11	2 507	909 1
LAL	Carcharninus Jaicijormis		10.0	105	14,400	100,0	1,000
200	Carcharninus tongimanus	Oceanic whiteup shark	6C.U	201	;	y	υ ;
SWO	Xiphias gladius	Swordfish	0.52	53	60		14
PLS	Dasyatis violacea	Pelagic stingray	0.48		6	6	~
BLM	Makaira indica	Black marlin	0.47	562	274	47	49
MOX	Mola mola	Ocean sunfish	0.46		51	6	
BAD	Culturana cun	Barroouldae	0.43	1315	1662	180	689
	apriyi uciu spp.			C1C,1	1,000	100	000
ALB	I hunnus alalunga	Albacore	0.43	3,629	6,120	6,394	6/.
BET	Thunnus obesus	Bigeye	0.40	982,875	1,344,922	856,622	578,953
MAN	Mobulidae	Manta rays	0.40	341	282	142	90
MLS	Tetranturus audax	Strined marlin	0.39	261	103		14
VFT	Thurston albacavas	Valloufin	0.35	911 511	12 562 108	3 064 414	3 204 008
1.11	T HUTTHUS ALDACATES		000	047,110,11	2101,000,01	0,004,414	200,472,0
KYC	kyphosus cinerascens	Drummer (blue chub)	0.52	1.50	4,915	2,840	197
SFA	Istiophorus platypterus	Sailfish (indo-pacific)	0.31	210	120	6	16
GLT	Gnathanodon speciosus	Golden trevally	0.31		34	169	49
BRZ	Bramidae	Pomfrets / ocean breams	0.29	341	4,721	447	144
MAX	Scombridae	Mackerel	0.29		(90)		
LOB	Lobotes surinamensis	Triple-tail	0.28	100	393	47	27
RRI	Elaoatis hininnulata	Rainhow mnner	0.28	26.139	585 351	33 965	26 566
TDE	Caraty chu	Travalliae	200	57	2 478	507	1 178
			- 190		071.7	770	1,120
WAH	Acanthocybum solandri	Wahoo	0.27	505	2,925	502	198
BLT	Auxis rochei	Bullet tuna	0.27	2,525	29,456	15,506	1,784
OIL	Ruvettus pretiosus	Oilfish	0.26	53			
FLF	Cantherhines(=Navodon) spp.	Filefishes	0.26		8,727	837	336
SOU	Ommastrenhidae. Loliginidae	Sauids	0.24	221			11
DIO	Diodontidae	Porcunine fishes	0.23	210	6	19	4
RAT	Platar snn	Batfishes	0.77	1 473	1 385	216	65
ED7	Anvie thar and A worked	Ericota and bullet tunes	10.0	780	007,1	1 081 380	197
	Aunis muzuru, A. rocner		17:0	101		00C'TON'T	707 707
SKJ	Katsuwonus pelamis	Skipjack	0.10	20,624,900	15,019,129	20,124,458	14,564,731
FRI	Auxis thazard	Frigate tuna	0.16	94,475	36,448	2,144	18,039
KAW	Euthynnus affinis	Kawakawa	0.08	2,208	3,949	169	225
CNT	Canthidermis maculatus	Spotted triggerfish	0.07	9,625	95,222	4,391	1,672
MEN	Melichthys niger	Black triggerfish	0.07	5.680	48,192	3.348	745
TRI	Balistidae	Oceanic triggerfish	0.07	6,995	126,840	5.924	3.597
DOL	Corrubaena himurus	Mahi mahi / dolnhinfish	0.02	14 148	108 728	2,708	23,338
MSD	Decanterus macarellus	Mackerel scad / saba	000	31 556	614 695	17 415	10.224
TOTAL	Decapter as macaremos		00.0	000010	010,110	011-01	L77'0 I

Table 2. Scores used in the productivity-susceptibility analysis

sumpry the ll ll Ξ ģ score denotes low biological productivity and undervice ingred time of more and the fishery. by each set type in the fishery. dFAD = drifting fish aggregation device; aFAD = anchored fish aggregation device

## Catches of non-target species interacting with the PNG purse seine fishery

The degrees of freedom and other statistics for each of the ZILN models are presented in Table 5. The average degrees of freedom of model predictors and deviance explained were 5.5 and 19.3% respectively. In general, year was the most important predictor, followed by longitude, school association and latitude for the non-target species (Table 5).

The catch estimates for the purse seine fishery are presented in Table 6 and the trends in catch in Figure 25. The average estimated catch for non-target species per year was 2,740 t (Table 6). Over 90% of the estimated catch of non-target species was attributed to associated sets, with rainbow runner (45%) recording the largest biomass (Table 6). Frigate and bullet tuna (9%), mackerel scad (7%), trigger fish (7%), silky shark (6%) and mahi mahi (5%) also

comprised a significant component of the catch (Table 6). Negative trends in estimated catch over time were detected for mackerel, frigate and bullet tuna, oceanic whitetip shark and the combined group of other sharks and rays (Figure 25).

Observer data were used to examine the length frequency of the non-target species in purse seine catches from the PNG EEZ. Data were sufficient (>50 records) to compare the length frequency between associated sets and unassociated sets for black marlin and blue marlin. There was no difference in the length frequency of associated versus unassociated sets for black marlin (Figure 26). The length frequency was also similar between the two set types for blue marlin; however, individuals less than 65 cm in length were observed in the associated sets (~10% of records, Figure 26).

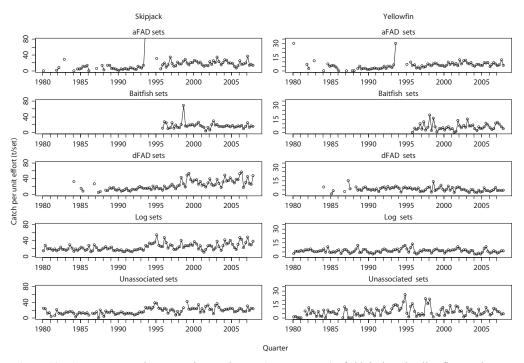
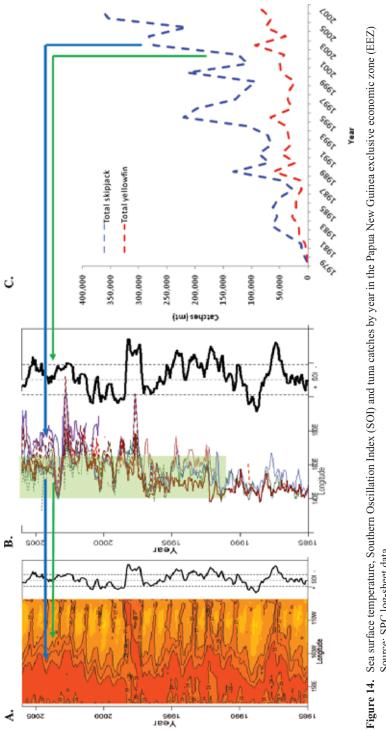


Figure 13. Average quarterly purse seine catch rates (tonnes per set) of skipjack and yellowfin tuna by set type within the Papua New Guinea exclusive economic zone, 1980–2007 Source: log-sheet data held at SPC

Set types: aFAD = anchored fish aggregation devices; Baitfish = sets on tuna schools associated with baitfish; dFAD = drifting fish aggregation devices; Log = sets on logs; Unassociated = sets on unassociated surface schools of tuna





to 2006, with isotherm lines representing the east-west movement of the 27 °C, 28 °C and 29 °C isotherms in equatorial waters. Warmer waters are denoted by darker shading (dark orange being waters 30 °C+) and cooler waters by lighter yellow shading. Strongly positive SOI values denote La distribution for 'mobile' purse seine fleets operating in equatorial waters between 5 °N and 5 °S, plotted alongside the SOI. The green strip between 65 °E and 170 °E approximates the eastern and western edges of the PNG EEZ. Different 'fleets/flags' are denoted by different colours to show Note: (A) Average monthly equatorial sea surface temperature by longitude (left side of plot A) and SOI (right side of plot A) during the period 1985 Niña climate conditions and strongly negative SOI values denote El Niño climate conditions; (B) Shifts in the mean longitudinal centre of effort variability in longitudinal movement of fleets. Note that this figure does not indicate the latitudinal location of fleets; (C) Total annual skipjack and vellowfin catches (t) inside the PNG EEZ. Green and blue arrows indicate an example of correlation between high (and low) catch years, purse seine let movement with respect to the PNG EEZ, and shifts in the warm pool and the tropical convergence zone.